MAJOR EQUIPMENT

GRADE Engine		GL	GI	
Engine	-	Petrol K15C + SHVS mild hybrid		ubrid
ive system			2WD	4WD
Transmission			1T/6AT	6AT
CHASSIS		510	III/UAI	UAI
Tyres and wheels	215/60 R17 + alloy wheels (Machined Paint)	S	-	-
,	215/60 R17 + alloy wheels (Machined Clear)	-	S	S
Spare tyre and wheel	215/60 R17 + steel wheel	S	S	S
EXTERIOR		5	5	5
Sunroof		-	0	0
Front grille	Chrome + paint	S	S	S
Roof rails	Black	S	-	-
	Silver	-	S	S
Outside door handles	Body coloured	S	S	S
	Body coloured (single-tone)	S	S	S
Outside mirror	Black (two-tone)	-	S	S
	Front	S	S	S
Skid plate garnish	Back	S	S	S
Deep heldline geneich	Material	S	-	-
Door beltline garnish	Chrome	-	S	S
Tailgate opener system	Electromagnetic + Request SW	S	S	S
VISIBILITY				
Headlamps	LED projector	S	S	S
	Follow me home system	S	S	S
Headlamp leveling device	Manual	S	S	S
Automatic lamps		S	S	S
Position lamps	LED	S	S	S
Front door	Green glass	S	-	-
	Green glass + UV CUT	-	S	S
Rear door, rear quarter, tailgate window	Green glass	S	S	S
Real uooi, real quarter, tangate window	Privacy glass	-	0	0
Front wiper	Variable Intermittent	S	S	S
Rear wiper	Fixed Intermittent	S	S	S
Electric demister		S	S	S
Outside mirrors	Electrically adjustable	S	S	S
	Electrically folding	S	S	S
	With built-in turn signal lamps	S	S	S
Day / night rearview mirror	Manual dimming	S	-	-
	Automatic dimming	-	S	S
STEERING AND INSTRUMENT PANEL				
3-spoke steering wheel	Leather covered	S	S	S
	Tilt-adjustable steering wheel	S	S	S
	Telescopic-adjustable steering wheel	S	S	S
	With audio controls	S	S	S
	With cruise control	S	S	S
	With hands-free phone control	S	S	S
Electric power steering		S	S	S
Tachometer		S	S	S
Information display	4.2-inch colour TFT display	S	S	S
	Clock	S	S	S
Light-off reminder	Alarm	S	S	S
Power off reminder	Alarm	S	S	S
Door ajar reminder	Lamp	S	S	S
Driver's seatbelt reminder	Lamp & alarm	S	S	S
Passenger's seatbelt reminder	Lamp & alarm	S	S	S
Rear seatbelt reminder	Lamp & alarm	S	S	S
Low fuel warning	Lamp	S	S	S

GRADE		<u></u>		v	
GRADE		GL		GLX	
Engine			Petrol		
			C + SHVS mild h	1	
Drive system		2	WD	4WD	
Transmission		5M	T/6AT	6AT	
DRIVING AMENITIES					
Electric windows	Driver side (up/down auto)	S	S	S	
	Passenger side	S	S	S	
	Rear	S	S	S	
Central door locking		S	S	S	
Keyless push start system		S	S	S	
Keyless entry system			S	S	
Air conditioner	Automatic	S			
	Automatic	S	S	S	
Heater		S	S	S	
Rear A/C Ventilation		S	S	S	
Pollen filter	PM 2.5 filter	S	S	S	
Audio	Sharkfin Antenna (mounted at rear of roof)	S	S	S	
	Speaker x 4	S	S	S	
	Tweeter x 2	-	S	S	
	7inch Display Audio + rearview camera	S	-	-	
	9inch Display Audio + 360 view camera	-	S	S	
Cruise control	sman bispidy nadio / 500 view camera	- S	S	S	
		3	5	3	
	Frank man light			<u></u>	
Cabin lights	Front map light	S	S	S	
	Cabin light (3-position)	S	S	S	
	Glove box light	-	S	S	
	Footwell light (both front seats)	-	S	S	
	Ambient lights	-	S	S	
Sun visors	Driver's side	S	S	S	
	With ticket holder	S	S	S	
	With vanity mirror	S	S	S	
	With illumination function	-	S	S	
	Passenger's side	S	S	S	
	With ticket holder	-		S	
		S	S		
	With vanity mirror	S	S	S	
	With illumination function	-	S	S	
Assist grips	Passenger's side	S	S	S	
	Rear x 2	S	S	S	
Cup holders	Front x 2	S	S	S	
	Rear armrest x 2	S	S	S	
Bottle holders	Front x 2, rear x 2	S	S	S	
Centre Console box with armrest		S	S	S	
Head-up display		-	S	S	
Shift knob	With black accent	S (MT)	-	-	
	With plating	-	S (MT)	-	
	With satin plating				
		S (AT)	S (AT)	S	
USB socket	Front	S	S	S	
12V accessory socket	Front	S	S	S	
Wireless Charger		-	S	S	
USB Charger	Rear x 2	-	S	S	
Foot rest	Driver's side	S	S	S	
Remote fuel lid opener		S	S	S	
Front and rear door trim	Fabric	S	-	-	
	Synthetic Leather	-	S	S	
Inside door handles	Chrome	S	S	S	
SEATS					
Front seats	Coat beight adjuster (duised)	S	S	S	
	Seat height adjuster (driver's side)				
	Head restraints (separate type)	S	S	S	
	Seatback pocket (driver's side)	S	S	S	
	Seatback pocket (passenger's side)	S	S	S	
Rear seats	60:40-split single-fold	S	S	S	
	Head restraint x 3 (separate type)	S	S	S	
	neau restraint x 5 (Separate type)	5	, °		
Seat upholstery material	Synthetic leather	-	S	S	



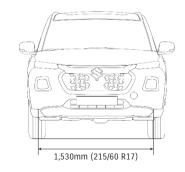


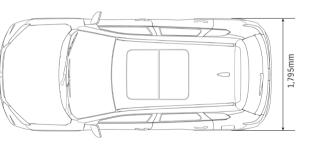
Pedal release syster

MAJOR EQUIPMENT

		GL	GL	X	
			Petrol		
		K150	K15C + SHVS mild hybrid		
ystem		2	WD	4WD	
ission		5M	r/6AT	6AT	
GE AREA					
ge shelf		S	S	S	
ge area light		-	- S S		
, SECURITY, AND ENVIRONMENTAL C	OMPATIBILITY				
ont dual airbags		S	S	S	
le airbags		S	S S		
rtain airbags		S	S	S	
lts	Front: 3-point ELR seatbelts with	S	S	S	
lower anchorade	pretensioner and force limiter	S	S	S	
	Rear: 3-point ELR seatbelts x3	S	S	S	
lower anchorage	x2	S	S	S	
top tether anchorage	x2	S	S	S	
oof rear door locks		S	S	S	
npact door beams		S	S	S	
th EBD function		S	S	S	
		S	S	S	
d control		S	S	S	
assist function		S	S	S	
g sensors	Rear	S	S	S	
RL (Daytime Running Lights)		S	S	S	
nount stop lamp		S	S	S	
iliser		S	S	S	
ty alarm		S	S	S	
elease system		S	S	S	
Note that a contract					

DIMENSIONS

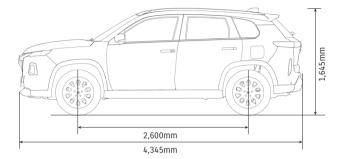








RE 1,535mm (215/60 R17)



S: Standard -: Not Available 0: Option

Standard and optional equipment availability may vary for individual markets Please note that the specifications and equipment are subject to change without prior notice. *ESP® is a registered trademark of Mercedes-Benz Group AG.

The ESP® is designed to help keep the Grand Vitara under control. However, its effectiveness depends on driving conditions and the state

of the road surface. If the tyres exceed their grip limit and the wheels start to spin or skid, it may not be fully effective.



permission. Images of the vehicles without number plates on public roads are composite photos.



GRAND VITARA

Major Specifications and Equipment



LINE UP

GLX

GL











Splendid Silver Pearl Metallic













SINGLE-TONE BODY COLOURS

Celestial Blue Pearl Metallic

Midnight Black Pearl



Cave Black Pearl



Arctic White Pearl



Opulent Red Pearl Metallic



Grandeur Grey Pearl Metallic





Splendid Silver Pearl Metallic



Opulent Red Pearl Metallic



Arctic White Pearl

MAJOR SPECIFICATION

Number of doors				5		
Engine		Petrol				
		1.5L				
Drive system			2WD/4WD			
DIMENSIONS						
Overall length		mm		4,345		
Overall width		mm		1,795		
Overall height		mm		1,645		
Wheelbase		mm		2,600		
Tread	Front	mm	1,530 (215/60 R17)			
	Rear	mm		1,535 (215/60 R17)		
Minimum turning radius		m		5.4		
Minimum ground cleara	ance	mm		210		
CAPACITIES				r		
Seating capacity		persons		5		
Fuel tank capacity		litres		45		
Luggage capacity	Max. volume Rear seatback raised (VDA method)	litres litres		1,147 310*		
ENGINE		11162		510		
Туре				K15C + SHVS mild hybrid		
Number of cylinders				4		
Number of valves				16		
Piston displacement		cm3		1,462		
Bore x stroke		mm				
Compression ratio			12.0			
Maximum output		kW/rpm	n 75.8/6,000			
Maximum torque		N•m/rpm				
Fuel distribution			Multipoint injection			
TRANSMISSION						
Туре			K15C + SHVS mild hybrid			
			5MT		6AT	
Gear ratio	1st		3.9090		4.6666	
	2nd		2.0434		2.5333	
	3rd		1.4074		1.5555	
	4th			1.0645 1.135		
	5th				0.8593	
	6th		-	0.0007		
Final dear ratio	Reverse		<u>3.2500</u> 4.6880		3.3939	
Final gear ratio CHASSIS			4.0880		3.6830	
Steering				Rack & Pinion		
Brakes	Front		Ventilated disc			
DIGKCS	Rear		Solid disc			
Suspension	Front		MacPherson strut			
odoponolon	Rear		Torsion beam			
Tyres			215/60R17			
WEIGHTS						
Туре			K15C + SHVS mild hybrid 2WD 4WD		d	
			5MT	6AT	6AT	
Kerb weight (min./with full option) kg		kg	1,165-1,190	1,190-1,220	1,270-1,295	
Gross vehicle weight kg			1,635-1,650	1,660-1,680	1,730-1,755	
PERFORMANCE						
Maximum speed km/h		km/h	160	165	165	

All figures are manufacture's data and may vary for each market. These specifications represent tentative values prior to homologation. *With parcel shelf. Excluding compartment under luggage board.